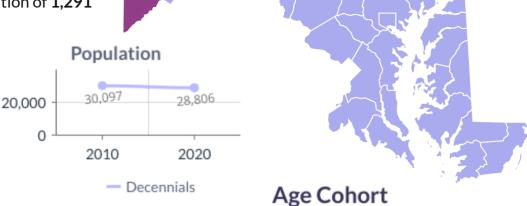
# 2010-2020 Garrett County, Maryland Demographics and Housing Characteristics

**OVER THE PAST DECADE Garrett County** experienced a decrease in population of 1,291 (2010-2020)

**DECREASE IN POPULATION** 



## **Age and Race**

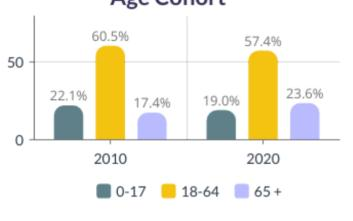
Garrett County's median age is 46.8 years (2020) compared to 42.7 years (2010)



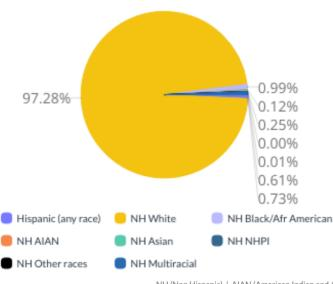
Median age for Male: 44.9 (2020) Median age for Female: 48.3 (2020)

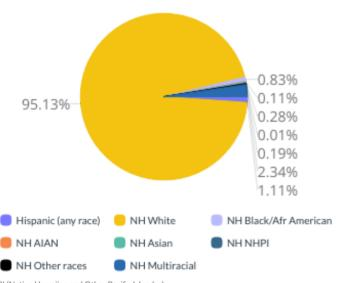


#### 2010 Race & Ethnicity



### 2020 Race & Ethnicity





NH (Non Hispanic) | AlAN (American Indian and Alaska Native) | NHPI (Native Hawaiian and Other Pacific Islander)

### **Housing Tenure**



**77.3**%

• 1.8% Owners Vacancy Rate

**22.7**%

₹ 10.3% Renters Vacancy Rate



77.1% Homeowners

**22.9%** Renters

2.7% Owners Vacancy Rate

13.1% Renters Vacancy Rate

