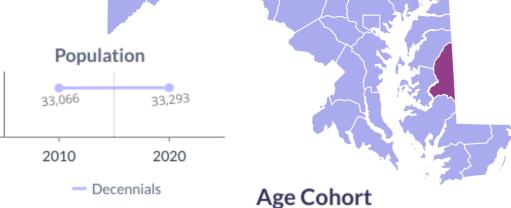
2010-2020 Caroline County, Maryland Demographics and Housing Characteristics

OVER THE PAST DECADE Caroline County added 227 residents (2010-2020)

GROWTH IN POPULATION



Age and Race

Caroline County's median age is 40.0 years (2020) compared to 38.7 years (2010)



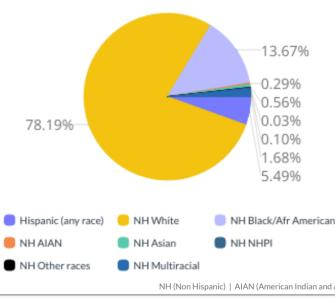
Median age for Male: 39.0 (2020) Median age for Female: 40.9 (2020)

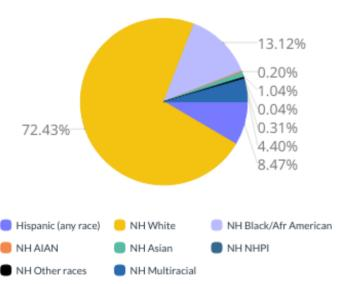


2020 Race & Ethnicity



2010 Race & Ethnicity





NH (Non Hispanic) | AlAN (American Indian and Alaska Native) | NHPI (Native Hawaiian and Other Pacific Islander)

Housing Tenure



72.5% Homeowners

1.7%

Owners Vacancy Rate

27.5% Renters

6.0%

Renters Vacancy Rate



72.2% Homeowners

Prepared by Maryland Department of Planning, | Projection & State Data Center 301 W. Preston Street, Suite 1101, Baltimore, MD 21201

27.8% Renters

2.6% Owners Vacancy Rate

6.8% Renters Vacancy Rate

