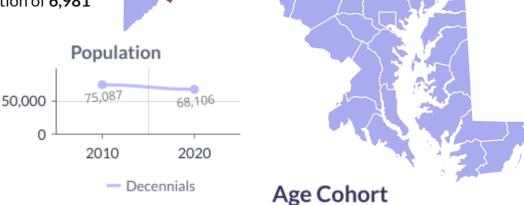
## 2010-2020 Allegany County, Maryland Demographics and Housing Characteristics

**OVER THE PAST DECADE Allegany County** experienced a decrease in population of 6,981 (2010-2020)

**DECREASE IN POPULATION** 



64.1%

2010

18.0%

50

## **Age and Race**

Allegany County's median age is 43.8 years (2020) compared to 40.9 years (2010)



Median age for Male: 41.5 (2020) Median age for Female: 46.9 (2020)



## 2020 Race & Ethnicity

0-17 | 18-64 | 65 +

17.8%

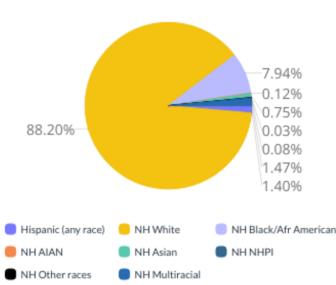
60.4%

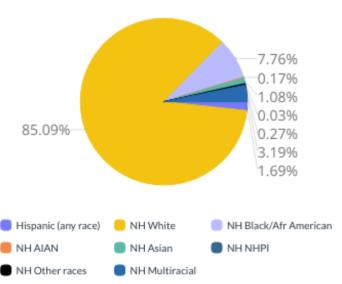
2020

17.7%

21.9%







NH (Non Hispanic) | AlAN (American Indian and Alaska Native) | NHPI (Native Hawaiian and Other Pacific Islander)

## **Housing Tenure**



68.9% Homeowners

31.1%

2.5% Owners Vacancy Rate

↑ 12.0% Renters Vacancy Rate



69.2% Homeowners

**30.8%** Renters

2.5% Owners Vacancy Rate

7.9%

Renters Vacancy Rate

