"COMPREHENSIVE PLANS – HOWARD COUNTY'S PERSPECTIVE"

MARYLAND SUSTAINABLE GROWTH COMMISSION July 23, 2012



Marsha McLaughlin

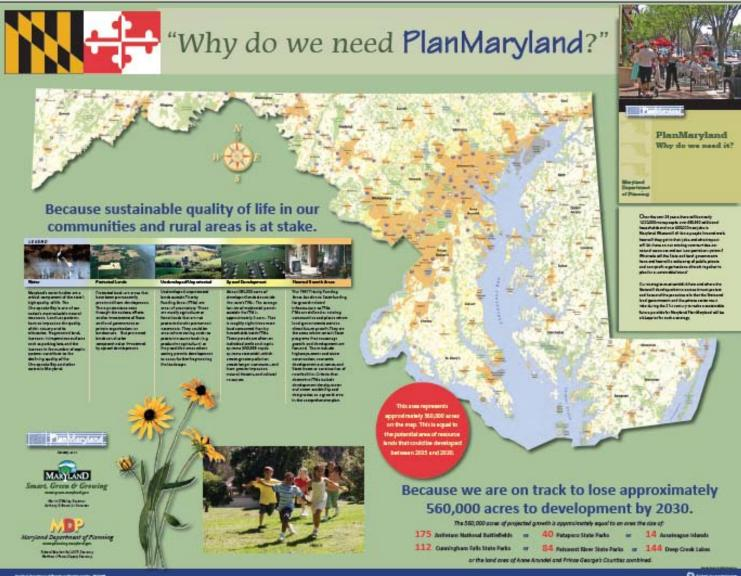


Planning Context





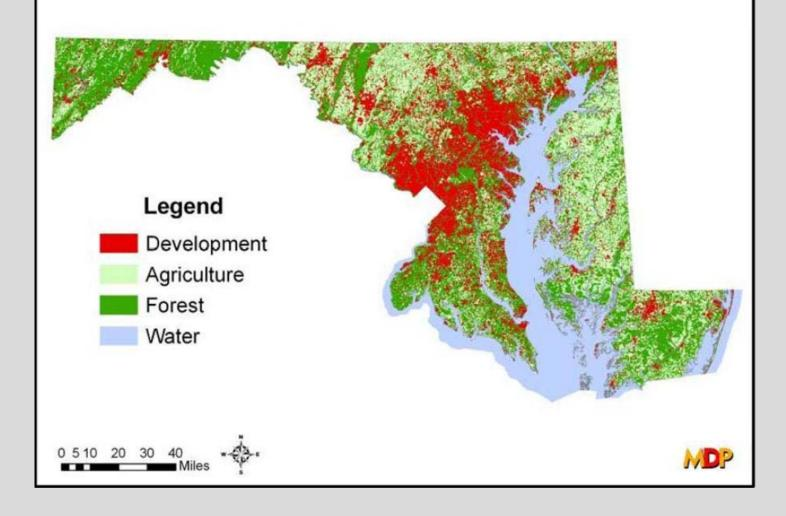
Planning Context





MDP 2030 Trend Population

2030 Land Use for Maryland Smart Growth Scenario

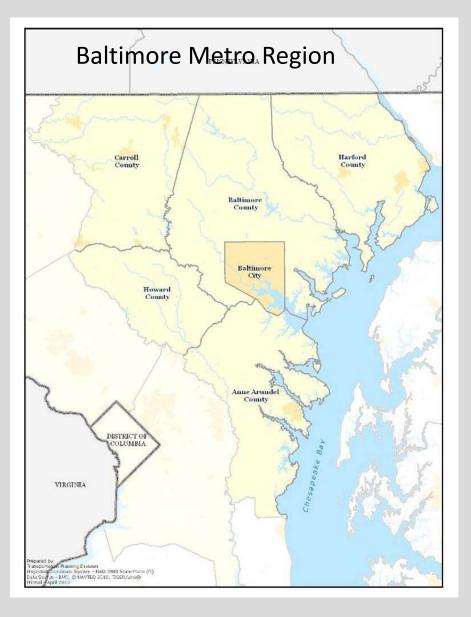






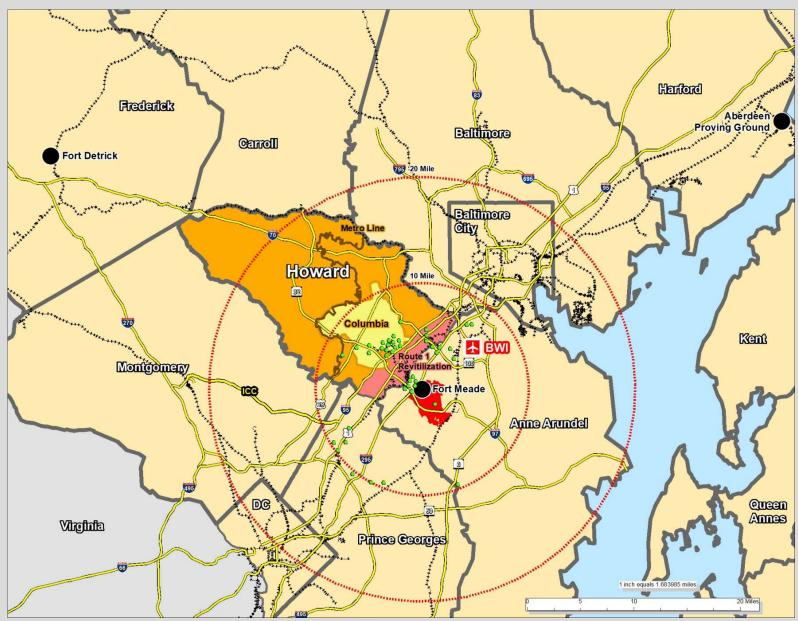


Long Range Transportation Plan





Location, Location, Location...





PlanHoward 2030

Introduction / Public Participation HIGHLIGHTS

INTRODUCTION Section I

The Local Division in which the Person of Street, or other the

Chapter 1 – Sustainability & Quality of Life Chapter 2 – Public Participation Provide Feedback planhoward.org

Overview Accomplishments Sustainability Framework Public Participation 24/7

Environmental Protection HIGHLIGHTS

ENVIRONMENT Section II Chapter 3 – Environmental Protection Chapter 4 – Resource Conservation Provide Feedback planhoward.org

Watershed Implementation Plans Reservoir Systems Protection Protection via New Development Stormwater Management Individual & County Stewardship



Resource Conservation HIGHLIGHTS



Chapter 3 – Environmental Protection Chapter 4 – Resource Conservation **Provide Feedback** planhoward.org

uComment 🐔

Green Infrastructure Plan Enhanced Forest Protection Expanded Species Protection Agricultural Preservation Resource Planning

Economic Development HIGHLIGHTS

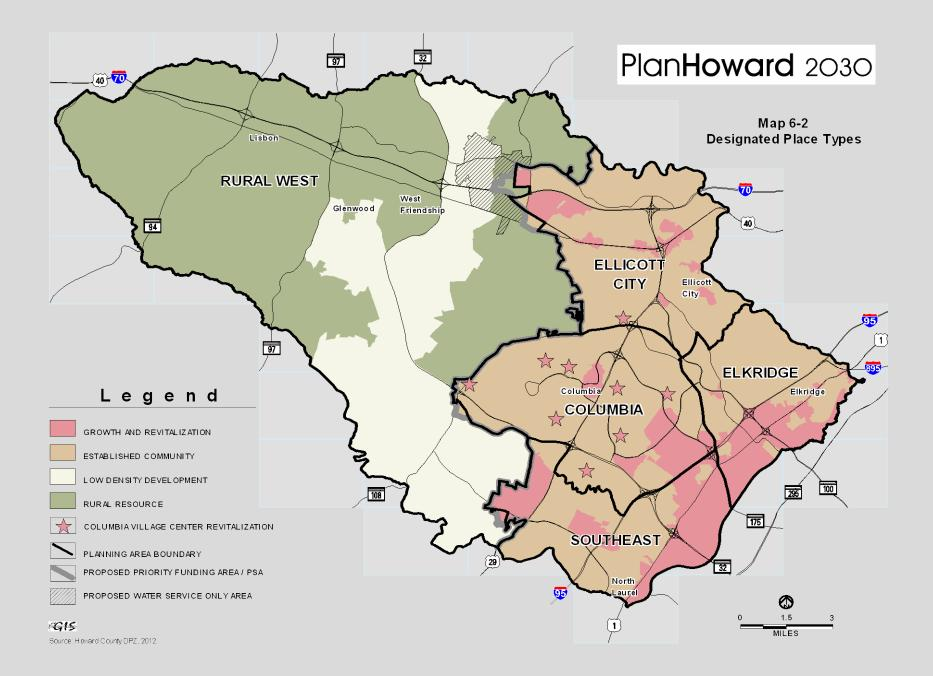
ECONOMY Section III **Chapter 5 – Economic Development** Chapter 6 – Growth Chapter 7 – Transportation Provide Feedback planhoward.org





ECONOMY Section III Chapter 5 – Economic Development **Chapter 6 – Growth** Chapter 7 – Transportation Provide Feedback planhoward.org

Population Growth Balancing Land Uses Place Types – MAP Septic Tiers – NEW



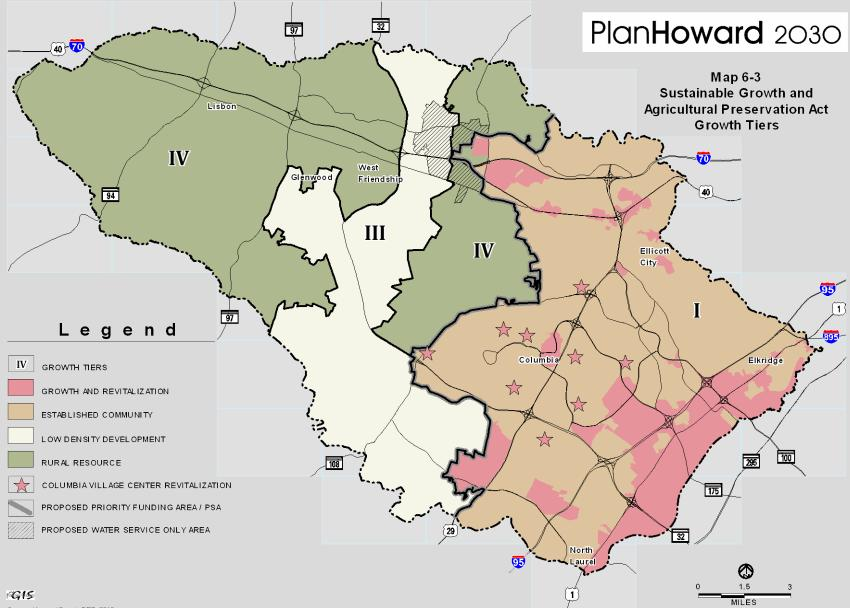


Figure 6-10 Howard County APFO Allocations Chart

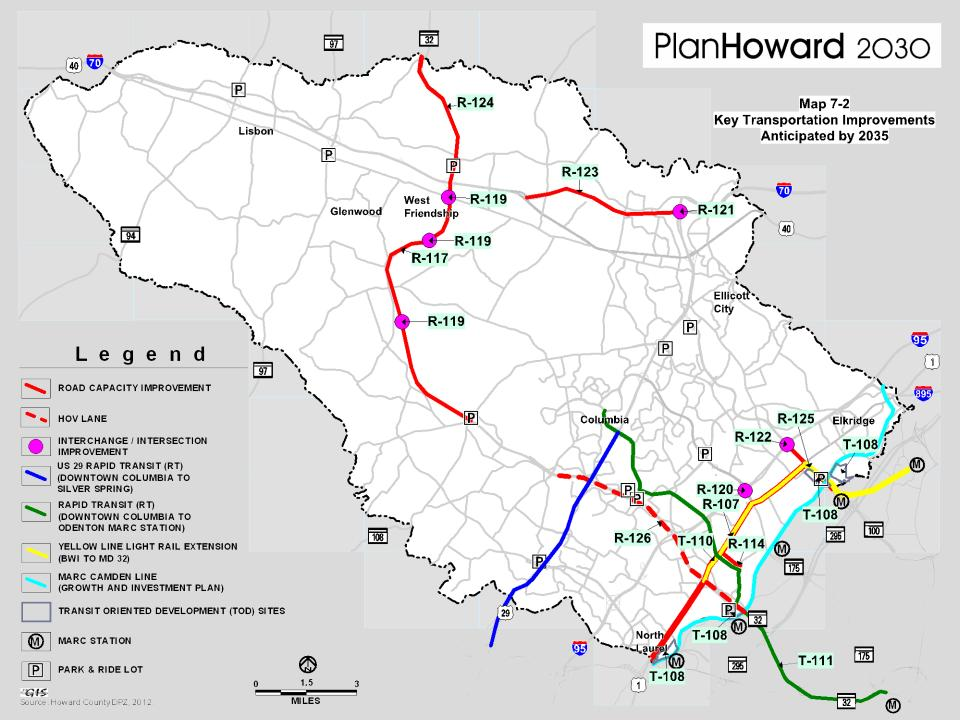
	Downtown	Growth and	Established	Green	Rural	Total
Year	Columbia	Revitalization	Communities	Neighborhood	West	County
2015	400	1,200	400	150	100	2,250
2016	350	1,200	400	150	100	2,200
2017	300	1,200	400	150	100	2,150
2018	100	1,200	400	150	100	1,950
2019	100	1,200	400	150	100	1,950
2020	96	1,200	400	150	100	1,946
2021	400	1,200	400	150	100	2,250
2022	350	1,200	400	150	100	2,200
2023	300	1,200	400	150	100	2,150
2024	225	1,200	400	150	100	2,075
2025	200	1,200	400	150	100	2,050
2026	200	1,200	400	150	100	2,050
2027	200	1,200	400	150	100	2,050
2028	179	1,200	400	150	100	2,029
2029	175	1,200	400	150	100	2,025
2030	175	1,200	400	150	100	2,025
20 Year Totals	3,750	19,200	6,400	2,400	1,600	33,350

Source: Howard County DPZ

Transportation HIGHLIGHTS

ECONOMY Section III Chapter 5 – Economic Development Chapter 6 – Growth **Chapter 7 – Transportation** Provide Feedback planhoward.org

Challenges and Choices Green House Gas Emissions Transit Options Alternate Modes



Public Facilities & Services HIGHLIGHTS

COMMUNITY Section IV **Chapter 8** – **Infrastructure and Services** Chapter 9 – Housing Chapter 10 – Community Design Provide Feedback planhoward.org

Sustainable Budget Parks and Recreation Education and Libraries Health and Human Services First Responders and Safety

Housing HIGHLIGHTS

KS P

COMMUNITY Section IV

0. 0.

Chapter 8 – Infrastructure and Services **Chapter 9 – Housing** Chapter 10 – Community Design Provide Feedback planhoward.org

uComment 🐔

IN LITTLE

Supply and Demand Innovative Housing Design Where We Live and Work

Community Design HIGHLIGHTS

COMMUNITY Section IV

Chapter 8 – Infrastructure and Services Chapter 9 – Housing Chapter 10 – Community Design Provide Feedback planhoward.org

Sustain Existing Communities Growth & Revitalization Areas Create Complete Communities Update Land Use Regulations



ACTION! Section V

Chapter 11 – Implementation Chapter 12 – Stewardship

Provide Feedback planhoward.org

Policies and Actions County+Businesses+Nonprofits Individual Stewardship Appendix A